# **Public Engagement Board**

# **COVID-19 Programme Team**

CLT Lead: Helen Gollins, Director Public Health Trafford

# 12 January 2022

#### Data surveillance update paper to Public Engagement Board

# **Report Summary:**

This paper provides an update on the current data position for COVID-19 within Trafford and provides comparative information with other GM localities. Data insights into any potential trends are provided based on best available public health information and intelligence available.

#### Overview of the current position:

#### Overview

- There were **4837** confirmed cases during the week ending Wednesday 5 January 2022, with the highest number of cases (**865**) reported on **Tuesday 4 January**.
- Our 7 day case rate has decreased slightly to **2036/100k** from **2056.6/100k** in the previous week. We don't expect to see much change in our case rate over the coming days.
- Trafford's case rate is below the North West (**2297/100k**) but above the England average (**1821.7/100k**). Trafford has the 2<sup>nd</sup> lowest case rate across the 10 GM boroughs and is the only borough in the NW to see a reduction in its rate from the previous week.
- Trafford's testing rate has decreased (at 774/100k from 1094/100k), whilst our positivity rate has increased (at 40.5% from 24.5%) from the previous week. Please note that testing and positivity data is for the 7 days up to December 31<sup>st</sup> due to a lag in testing data.

# Age Profiles

- Case rates have dropped slightly for 0-44 year olds, but have increased for residents 45+.
- Case rates remain highest for 30-44 (at **2784.3/100k**) and 15-29 year olds (**2749.6/100k**), well above the Trafford average.
- We have seen a further rate increase for residents aged 60+ (at **1371.1/100k** from **1195.1/100k** in the previous week).
- PCR testing rates had been dropping for all age groups, however there are signs that the number of residents getting tested is increasing.

# Geography

- We are starting to see case rates drop for certain wards, however cases are widespread across the whole borough as each ward has a case rate greater than **1500/100k**.
- Case rates are currently highest in the West of the borough, but have started to increase for Wards in the South of the borough.
- Case rates are highest for the wards of Flixton (2495.1/100k), Timperley (2474.9/100k), Davyhulme East (2473.7/100k), Davyhulme West (2267.7/100k), Urmston (2263.9/100k), and Broadheath (2236.6/100k).

# **Hospital Activity**

- We have seen a substantial increase in local hospital admissions associated with COVID-19 over the past week (7 days up to January 2<sup>nd</sup>). This is also a regional and national trend.
- There were **528** COVID-19 admissions during the week ending Sunday 02 January 2022 compared with **284** COVID-19 admissions during the previous week (Including Manchester University Foundation Trust, Stockport Foundation Trust, and Warrington & Halton Teaching Hospitals Foundation Trust).

# **Public Health Concern**

We are currently in a period where the risk of COVID-19 transmission is at its highest, since the beginning of the pandemic. As of the 7 days up to January 4<sup>th</sup>, Trafford recorded its highest ever case rate, at **2220.3/100k**. The proportion of cases that are linked to the Omicron variant are growing on a daily basis; this variant is highly transmissible, and is now the dominant variant (succeeding the delta variant).

Nationally, case rates are highest across the North West boroughs, having previously been highest for boroughs in Greater London over the Christmas period. Trafford currently has the 2<sup>nd</sup> lowest case rate across the 10 GM boroughs, highest for the borough of Wigan (**2557.8/100k**). Contrasting to the October period where transmission was highest for Trafford's school age population, our current spike has been driven by a sharp rise in cases for the young adult population (18-44). However, Trafford's COVID response team is working closely with schools in anticipation of a rise in cases amongst our 60+ population. Although 60+ case rates are similar to our neighbouring GM boroughs, a 7-day case rate in excess of 1000/100k is the highest we've experienced for our 60+ residents.

COVID-19 vaccinations continue to provide the most effective protection against COVID-19 infection and the link with hospital admissions/COVID-19 mortality. However, taking into account the high rate of transmission over the past 4 weeks, we have started to see substantial increases in the number of COVID-19 hospital admissions. Local COVID-19 admissions (see figure 1 below) have increased by 86% for the 7 days up to January 2<sup>nd</sup>, whilst we are likely to see further increases in the coming week. We have also started to see an increase in care home outbreaks.

The announcement by the PM on 12/12/21 confirmed that the OMICRON variant is highly transmissible and appears to be evading immunity. Early data suggests that getting a third booster dose gives an individual around 70% to 75% protection against symptomatic infection from Omicron. Trafford's vaccination programme were able to deliver over 60,000 booster vaccinations throughout December; we encourage all eligible resident to receive their booster vaccination, to help increase protection from COVID-19 transmission and severe complications.

#### **Outbreak Management and Risk Reduction**

#### **Business settings**

- Face coverings are compulsory in shops and other settings such as banks, post offices and hairdressers, as well as on public transport unless individuals are exempt from doing so.
- We continue to urge all businesses to make their workplaces COVID-19 secure, including ensuring that staff are routinely testing and properly protected when they return to the workplace.
- We continue to promote the importance of COVID-19 vaccinations for all eligible populations.

# Health & Social Care Settings

- We need to work together to keep our most vulnerable populations protected. We are managing outbreaks in care homes. While some fully vaccinated staff and residents are testing positive, their disease is much milder than in unvaccinated people.
- Care homes should continue to PCR test residents and staff every 28 days, and staff should also do twice weekly LFD testing.
- Vaccination remains a safe and effective method of protecting yourself from severe illness.
- We will be encouraging all health and social care settings to continue to use all the current infection prevention and control measures to keep staff and service users safe.
- Care Homes are being supported to implement safe visiting over the coming weeks.

#### **Education & Early Years Settings**

- Secondary school pupils should continue with twice weekly LFD testing and all staff/pupils should wear face coverings in communal areas and class rooms.
- We'd like to encourage people to register negative LFD test results on the national testing portal.
- Close contacts should do daily LFD testing for 7 days.

# **Contact Officer:**

Name: Tom Seery, Public Health Data Surveillance Analyst

Tel: 07929876642

Email: Thomas.seery@trafford.gov.uk

#### **1.0 Vulnerable Population groups**

1.1 We have seen a substantial increase in the number of residents aged 60+ testing positive over the past 3 weeks.

1.2 Table 1 shows that 60+ rates are high for each of Trafford's 4 localities, indicating spread is borough-wide.

#### Table 1. Seven-day case rate for residents aged 60+ by locality

Trafford, 23 December 2021 to 5 January 2022

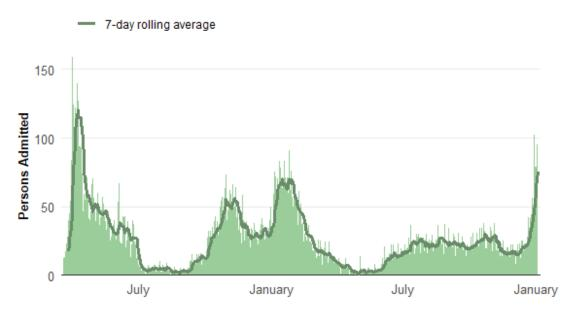
	Previous Week	Current Week	Percentage Change
North	1086.4	1700.5	-56.5%
West	1406.5	1539.0	9.4%
South	1130.1	1362.3	-20.5%
Central	1089.7	1281.6	17.6%

1.3 COVID-19 hospital admissions having been increasing since mid-December, whilst the most recent 7 days (up to January 2<sup>nd</sup>) shows a more substantial rise in admissions.

1.4 Current COVID-19 hospital admissions closely resemble those in January 2021.

1.5 We are also seeing a similar trend in increasing hospital admissions for the North West region.

**Figure 1.** Daily Count of COVID-19 Hospital Admissions (including Manchester University Foundation Trust, Stockport Foundation Trust, and Warrington & Halton Teaching Hospitals Foundation Trust). 19 March 2020 to 2 January 2022

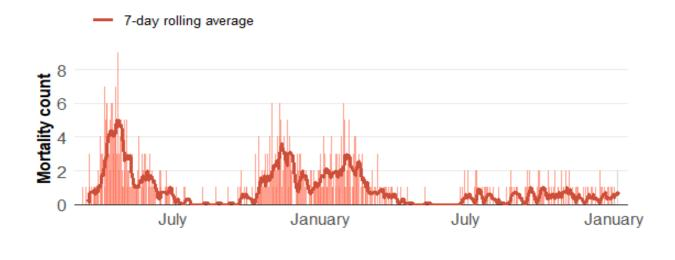


Source: PHE Coronavirus Dashboard

1.6 We have seen little change in the number of deaths linked to COVID-19 over the past 5 months.

1.7 There were **7** deaths for Trafford residents testing positive from COVID-19 in the 14 days up to Saturday 8 January 2022. There were **6** deaths for Trafford residents in the 14 days up to Saturday 25 December 2021.

Figure 3. Daily Count of COVID-19 deaths within 28 days of positive test result 11 March 2020 to 8 January 2022



Most recent 5 days incomplete data

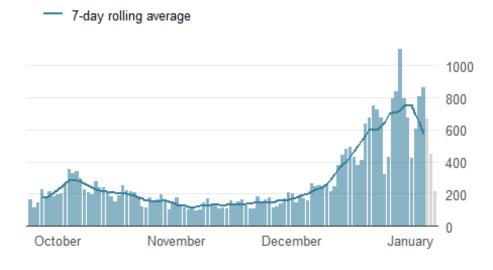
#### 2.0 Trend of COVID-19 cases within Trafford

2.1 The proportion of cases attributed to the Omicron variant saw a substantial increase throughout December, leading to an exponential rise in daily cases, recording over **1,000** cases on December 29<sup>th</sup>.

2.2 We don't expect to see much change in our case rate over the coming days, however we may start to see an increase in cases as a result of increased testing among the school-age population.

# Figure 3. Epidemic curve of daily confirmed new cases

Trafford, 24 September 2021 to 7 January 2022



#### **3.0 Age profiles**

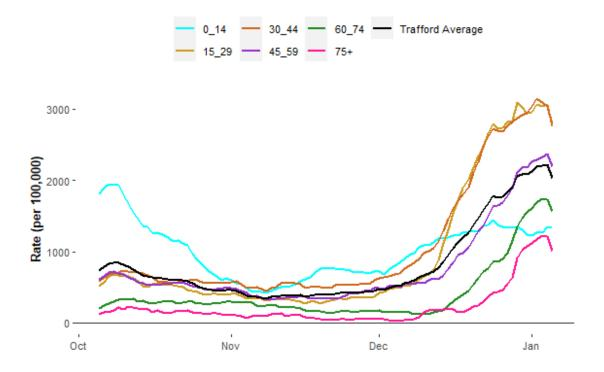
3.1 Case rates for all age groups are similar to the previous week, however most recent two days shows a slight drop in daily cases.

3.2 Case rates remain highest for 30-44 (at **2784.3/100k**) and 15-29 year olds (**2749.6/100k**), well above the Trafford average.

3.3 Case rates remain worryingly high for residents aged 60+ (at **1371.1/100k** from **1195.1/100k** over the most recent week), but similar to the 60+ case rate for the other 10 GM boroughs.

# Figure 4. Age-specific case rates per 100,000 population Trafford, 7-day moving average)

Trafford, 7 October 2021 – 5 January 2022



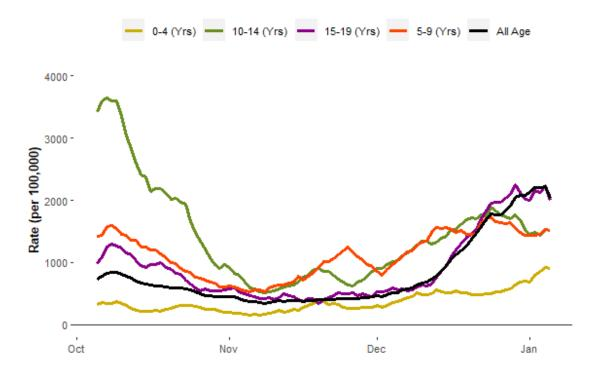
3.4 Case rates for each of the 5-year school age groups are below the Trafford average.

3.5 Case rates are similar or have dropped slightly from the previous week for 5-19 year olds, but have increased for 0-4 year olds.

3.6 Case rates remain highest for 15-19 year olds (at **2002.9/100k** from **2245.0/100k** in the previous week).

# Figure 5. School case rate per 100,000 residents (7-day moving)

Trafford, 7 October 2021 to 5 January 2022



# 4.0 Geographical spread of COVID-19 in Trafford

4.1 We are seeing cases spread across the borough, increasing for 9 wards and dropping for 12 wards.

4.2 Rates remain highest in the West of the borough, however we are starting to see rates increase for parts of Trafford South (Timperley and Broadheath).

4.3 Case rates are highest for the wards of Flixton (2495.1/100k), Timperley (2474.9/100k), Davyhulme East (2473.7/100k), Davyhulme West (2267.7/100k), Urmston (2263.9/100k), and Broadheath (2236.6/100k).

4.4 Case rates have increased most for the wards of Timperley (+36.6%) and Broadheath (30.3%) when compared to the previous week.

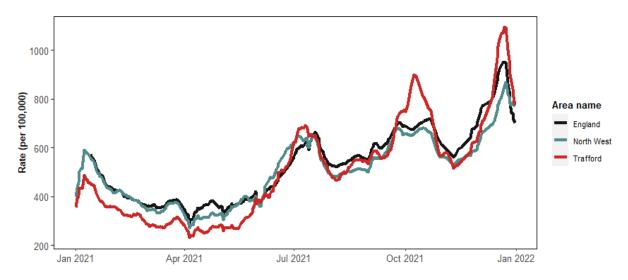
# 5.0 PCR Testing

5.1 Trafford reached its highest ever daily testing rate (**1095/100k**) on December 22<sup>nd</sup>, exceeding the England and North West averages for that time period.

5.2 We have since seen a sharp reduction in testing, dropping below **780** daily tests per 100,000 residents, and more closely resembling the North West average.

5.3 We currently have the 2<sup>nd</sup> highest testing rate (**774.4/100k**) across the 10 GM boroughs.

Figure 6. Daily testing rate (7-day average): England, North West, & Trafford Trafford, 1 January 2021 to 31 December 2021



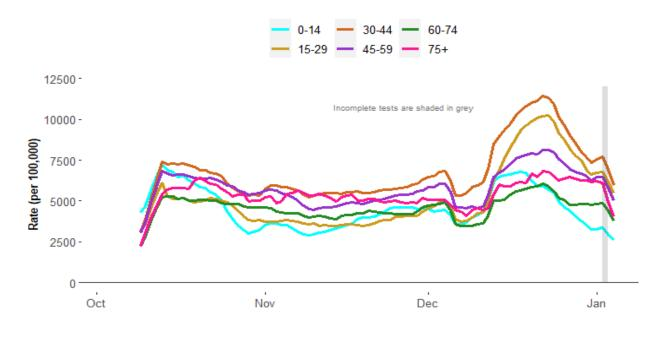
5.5 When compared to the previous week, 7-day testing rates have dropped for all age groups, although we are starting to see a slight increase in testing among all age groups for the most recent two days (2-3 January).

5.6 We saw a sharp rise in testing among 15-44 year olds throughout mid-late December, which mirrors the high case rates for this age group.

5.7 PCR testing remains highest for 30-44 years olds (6937.8/100k) and 15-29 year olds 6179.8).

Figure 7. Age-Specific Testing rate per 100,000 residents (7-day moving)

Trafford, 9 October 2021 to 3 January 2022



# 6.0 Positivity

6.1 National positivity rates experienced an exponential rise in mid-December.

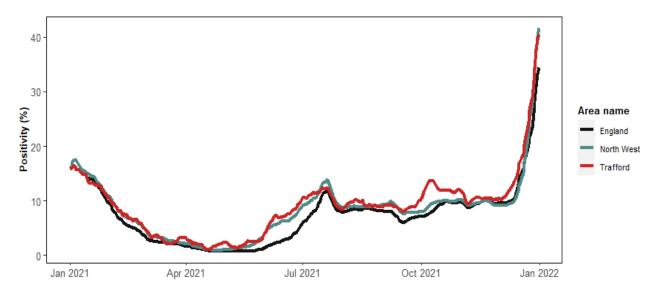
6.2 Trafford's positivity rate has closely resembled the England and North West averages over the past two weeks.

6.3 Trafford's current positivity rate (**40.5%**) is an increase of **145%** from its previous high (**16.5%**) in January 2021.

6.4 Trafford now has the lowest positivity rate across the 10 GM boroughs.

# Figure 8. 7-day Positivity rate: England, North West, & Trafford

Trafford, 1 January 2021 to 31 December 2021



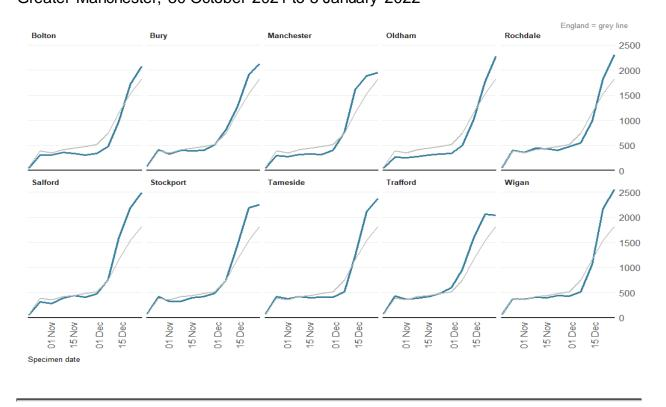
# 7.0 Comparative data of COVID-19 cases within the local authorities of Greater Manchester

7.1 Among the 10 GM boroughs, Trafford saw the earliest rise in its case rate during the current wave in Omicron cases.

7.2 The most recent week shows that Trafford's rate is starting to level-off, whilst rates are continuing to increase for most other GM boroughs.

7.3 Trafford has the 2<sup>nd</sup> lowest case rate across the GM boroughs.

# **Figure 9. Weekly incidence per 100,000 population by local authority** Greater Manchester, 30 October 2021 to 5 January 2022



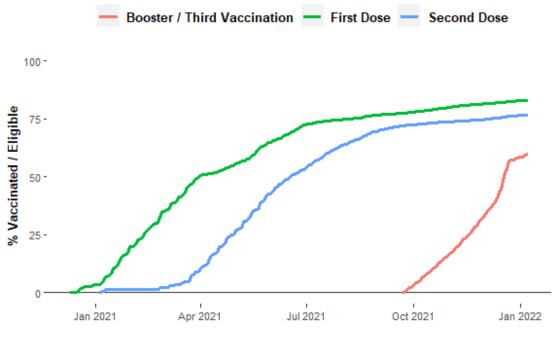
#### 8.0 Vaccinations

8.1 The total percentage of Trafford residents (Aged 12+) administered their first vaccine dose on **Saturday 08-01-2022** was **83%**.

8.2 The total percentage of Trafford residents (Aged 12+) administered both vaccine doses on **Saturday 08-01-2022** was **76.8%**.

8.3 The total percentage of Trafford residents (All eligible) administered a third dose/booster vaccine on **Saturday 08-01-2022** was **59.9%**.

**Figure 10.** Running total of First, Second, and Third/Booster dose vaccines for Trafford, 09 December 2020 to 8 January 2022



Source: COVID-19 Situational Awareness Explorer

8.3 Vaccine uptake is lowest In Trafford North and highest for Trafford South.

8.4 We are seeing variation in vaccine uptake (first dose) across the borough, ranging from 64.6% (Clifford ward) to 90.4% (Timperley ward).

Figure 11. First dose vaccine uptake (%) for all eligible residents (12+) by Ward Trafford, up to 10 January 2022

